

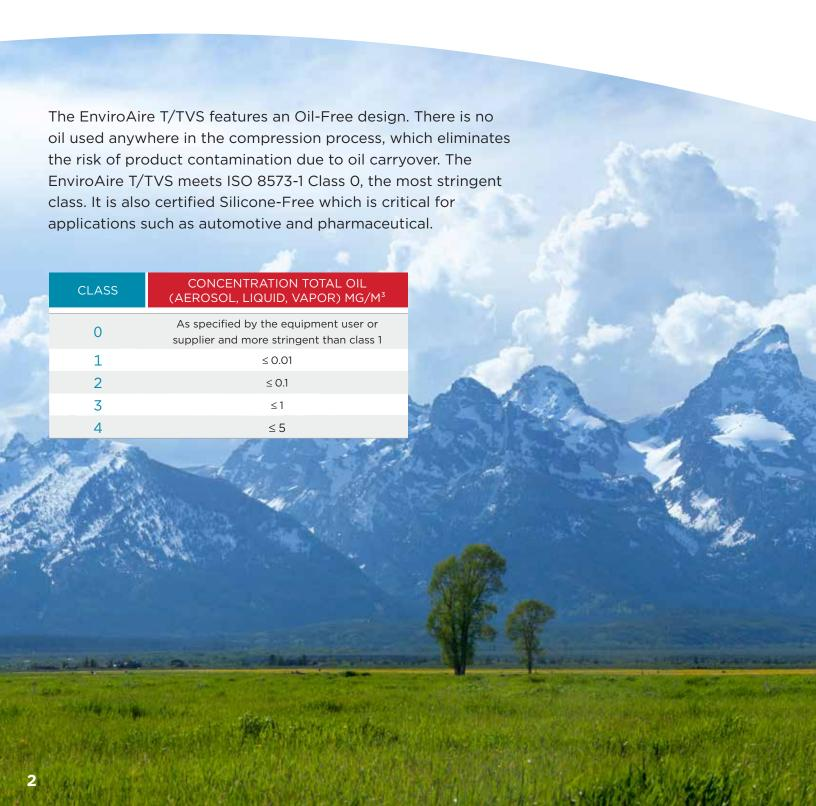
ENVIROAIRE T75-315 & TVS110-315 | 100-400 HP OIL-FREE TWO-STAGE FIXED & VARIABLE SPEED ROTARY SCREW COMPRESSOR

EnviroAire T/TVS



Eliminate the Risk

Guaranteed 100% Oil-Free



Silicone-Free

Silicone contamination in compressed air systems cause problems across a wide range of industries such as electronics, pharmaceuticals and automotive. Costly product spoilage, re-work and production downtime can result from this contamination.

For example, a high quality paint finish is essential to the automotive industry. Blisters, cracking, craters and a loss of adhesion are all symptoms of silicone contamination.

- 100% silicone-free, guaranteed
- Specifically designed for use in pure-air critical applications such as the automotive industry
- Avoids contamination and provides the highest air quality standards
- Independently tested and certified



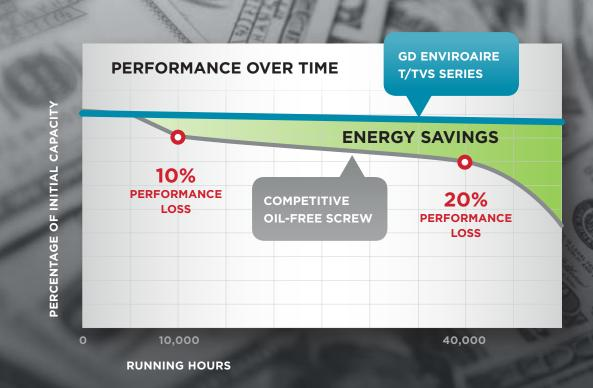
Energy Saving Performance Delivered

Gardner Denver EnviroAire T/TVS Series compressors utilize state-of-the-art design and manufacturing to ensure very tight tolerances thereby reducing loss. In addition, the rotors and housing are covered with a unique hard coating that ensures long-lasting performance. This combination results in little or no performance decay even after 40,000 hours of operation, saving thousands in utility expenses.

\$35,000

SAVINGS PER YEAR

The EnviroAire T/TVS Series can offer a 20% or more reduction on operating costs, when compared to a competitive dry screw compressor. For example, for a 400 HP compressor, that could amount to \$35k or more in electricity savings per year!



The Preferred Choice for Optimum Performance

Efficient Two-Stage Airend Design

Designed and manufactured by Gardner Denver to deliver maximum flow reliably and efficiently.

Reliable Cooling System

- A dedicated closed-loop cooling system for the airend, ensures a constant internal temperature level and near isothermal compression, which increases the overall longevity of the airend. This unique feature guarantees efficient operation and generates a stable and low discharge temperature.
- The EnviroAire T/TVS Series is available as air-cooled or water-cooled.

High Quality Electric Motors

Premium efficiency TEFC motors ensure high reliability.

Up to 113°F (45°C) Ambient Capability

Ensures reliability and trouble-free operation through efficient heat dissipation.

All Connections from One Side

The modern design provides all connections on one side of the unit, such as cooling air inlet, customer network connection, electrical connection and condensate connection.

Easy Installation

- Gardner Denver saves you money from the very beginning—starting with transportation to your site.
 The unit's compact size allows you to move it through standard industrial double doors.
- Its small footprint minimizes the floor plan usage allowing you to maximize production space.
- The compressors require no special foundation and ducting is simple.

Dedicated Air Inlet

A separate air inlet designed specifically for the EnviroAire T/TVS 165-315 compressors, provides the coolest possible air which ensures the reliability and performance of the air end.



Reduce the Cost of Ownership

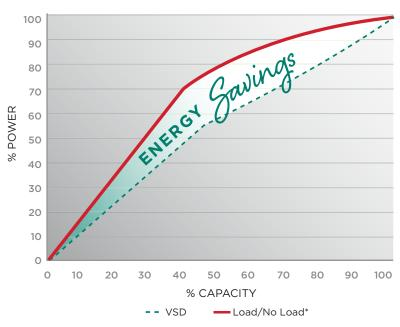
Minimize Your Energy Consumption

The largest cost component of a compressor during its lifetime is the power required to operate it.

Perfect Response to Your Individual Air Demand

Variable speed compressors from Gardner Denver can efficiently and reliably handle varying air demands. The right variable speed compressor in the right application delivers significant energy savings while providing a stable air supply at constant pressure.

ENERGY SAVINGS with a Variable Speed Drive

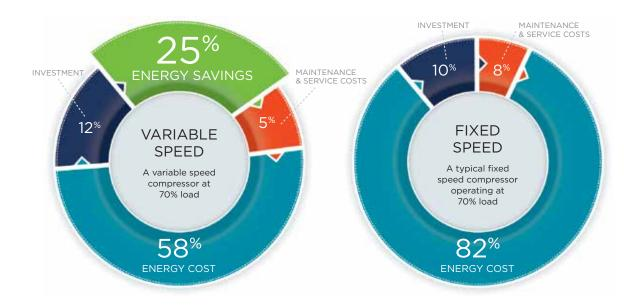


*Assumes 1 gal/cfm of receiver capacity

COST OF OWNERSHIP

Variable Speed vs. Fixed Speed

Using a variable speed compressor can easily save 25% on energy costs by supplying just the right amount of compressed air to do the job and no more.



Reduced Wear & Tear

Superb Flexibility Comes Standard with the TVS Series

With a wide capacity range, the TVS Series features the market's quickest and widest response to air demand changes.

Your benefits during varying air demand:

- Reduced wear and tear on inlet and discharge valve components
- No shock bearing loads for the airend
- Minimized pulsating load (full load pressure/off load pressure) for all pressurised components within compressor package

THE TVS SERIES FEATURES THE MARKET'S **QUICKEST & WIDEST RESPONSE TO** CHANGING AIR DEMAND



GD Pilot TS:

State-of-the-Art Control

The "GD Pilot TS" with its 5.7" high resolution touch screen display is extremely user-friendly and easy to navigate. All functions are clearly structured in five main menus and are intuitively visual.

The multilingual "GD Pilot TS" control system ensures reliable operation and protects your investment by continuously monitoring the operational parameters, which is essential for reducing your operating costs.

With the ability to display detailed system analysis in the form of trend diagrams and graphs, operating parameters can be precisely set to maximize the efficiency.

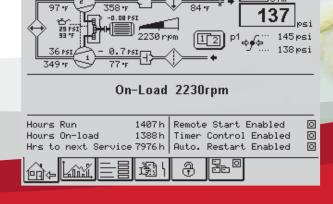
Features & Functions

- Compressor status
- Line/network pressure
- Motor speed (variable speed)
- On load hours/total hours run & average volume flow
- Weekly average volume flow
- Ambient pressure & temperature
- Inlet/outlet pressure and temperature at both stages
- Optional base-load sequencing for up to four compressors
- Real time clock-allows pre-setting of compressor starting/stopping
- Second pressure setting
- Auto restart after power failure
- Remote control via programmable inputs
- RS485 Modbus RTU standard
- Optional SD card for data logging



Fr. 12.Apr.2016

15:52:03



Home



EnviroAire Technical Data

FIXED SPEED MACHINES, 50 & 60 HZ

MODEL	COOLING METHOD	DRIVE MOTOR		NOMINAL PRESSURE		FAD*		NOISE LEVEL**	DISE VEL**		DIMENSIONS L × W × H
- MODEE		HP	KW	PSIG	BAR	ACFM	M³/MIN	DB(A)	LBS	KG	IN. (MM)
T75	Air	100		116	8	437	12.37	76	6,665	3,023	
			75	145	10	383	10.85	75			
	Water	100	75	116	8	437	12.37	73	7,105	3,223	
				145	10	383	10.85	71			
Т90	Air	125	90	116	8	562	15.91	77	7,125	3,223	
				145	10	464	13.14	76	-,,220		
	Water	125	90	116	8	562	15.91	74	7,546	3,423	
				145	10	464	13.14	73			
T110	Air	150	110	116	8	670	18.97	78	7,198	3,265	
				145	10	596	16.88	78			102.2 × 68.7 × 78.8
	Water	150	110	116	8	670	18.97	76	7,639	3,465	(2597 × 1744 × 2001)
				145	10	596	16.88	75			
T132	Air	180	132	116	8	797	22.57	78	8,007	3,632	
				145	10	741	20.98	77			
	Water	180	132	116	8	767	21.72	78	8,007	3,632	
				145	10	741	20.98	77			
T160	Air	215	160	116	8	N/A	N/A	N/A	8,034	3,644	
				145	10	795	22.51	79			
	Water	215	160	116	8	N/A	N/A	N/A	8,475	3,844	
				145	10	795	22.51	78			
	Air	215	160	125	8.6	988	27.98	81	11,387	5,165	
T165				145	10	875	24.78	83		0,100	
	Water	215	160	125	8.6	988	27.98	77	10,395	4,715	
				145	10	875	24.78	79			
T200	Air	270	200	125	8.6	1236	35.00	84	12,147	5,510	
				145	10	1080	30.58	85			
	Water	270	200	125	8.6	1236	35.00	80	11,155	5,060	
				145	10	1080	30.58	81			130 × 79 × 86
T250	Air	335	250	125	8.6	1525	43.18	85	12,489	5,665	(3300 × 1994 × 2190)
				145	10	1366	38.68	86			
	Water	335	250	125	8.6	1525	43.18	81	11,497	5,215	
				145	10	1366	38.68	82			
T315	Air 	420	315	125	8.6	1705	48.28	85		5,970	
				145	10	1585	44.88	86			
			315	125	8.6	1705	48.28	81		5,520	
				145	10	1585	44.88	82			

^{*} Data measured and stated in accordance with ISO1217 4th Edition Annex C and E at the following conditions: Air Intake Pressure: 1 bar a / 14.5 psi, Air Intake Temperature: 20°C / 68°F, Humidity: 0% (dry)

 $^{^{**}}$ Measured in free field conditions in accordance with the ISO 2151, tolerance \pm 3 dB(A)

VARIABLE SPEED MACHINES, 50 & 60 HZ

MODEL	COOLING METHOD	DRIVE MOTOR		NOMINAL PRESSURE		FAD*		NOISE LEVEL**	WEIGHT		DIMENSIONS L × W × H
		HP	KW	PSIG	BAR	ACFM	M³/MIN	DB(A)	LBS	KG	IN. (MM)
TVS110	Air	150	110	116	8	682	19.31	78	7,227	3,476	
				145	10	613	17.36	78			
	Water	150	110	116	8	682	19.31	76	7,668	3,478	
				145	10	613	17.36	75			
TVS132	Air	180	132	116	8	800	22.65	79	7,663	3,476	
				145	10	736	20.84	79			130 × 79 × 86
1 1 3 1 3 2	Water	180	132	116	8	800	22.65	79	8,104	3,676	(3300 × 1994 × 2190)
		100		145	10	736	20.84	77			
	Air	215	160	116	8	N/A	N/A	N/A	8,131	3,688	
TVS160				145	10	819	23.19	79			
1 1 3 1 0 0	Water	215	160	116	8	N/A	N/A	N/A	8,572	3,888	
				145	10	819	23.19	79			
	Air	270	200	125	8.6	1246	35.28	84	12,258	5,560	
TVS200				145	10	1087	30.78	85			
1 10200	Water	270	200	125	8.6	1246	35.28	80	11,266	5,060	
				145	10	1087	30.78	81			
	Air	335	35 250	125	8.6	1536	43.49	85	12,599	5,715	
TVS250				145	10	1377	38.99	86			130 × 79 × 86
1 7 3 2 3 0	Water	335	250	125	8.6	1536	43.49	81	11,607	5,215	(3300 × 1994 × 2190)
				145	10	1377	38.99	82			
TVS315	Air	420	315	125	8.6	1716	48.59	86	13,272	6,020	
				145	10	1585	44.88	87			
	Water	420	315	125	8.6	1716	48.59	81	12,280	5,520	
				145	10	1585	44.88	82			

^{*} Data measured and stated in accordance with ISO1217 4th Edition Annex C and E at the following conditions: Air Intake Pressure: 1 bar a / 14.5 psi, Air Intake Temperature: 20°C / 68°F, Humidity: 0% (dry)

Best Warranty in the Industry

Experience Peace of Mind

The engineering philosophy of Gardner Denver ensures longlasting, reliable equipment. Our simple, but bold warranty programs demonstrate our belief in the quality found in Gardner Denver compressors.

Our standard warranty ensures that you have peace of mind when it comes to your system's operation. For added protection, take advantage of our 5-year extended airend warranty program. Simply stated, it's the best in the industry.

^{**} Measured in free field conditions in accordance with the ISO 2151, tolerance \pm 3 dB(A)

The leader in every market we serve by continuously improving all business processes with a focus on innovation and velocity



Gardner Denver, Inc.

1800 Gardner Expressway Quincy, IL 62305 866-440-6241 www.gardnerdenver.com/gdproducts









©2018 Gardner Denver, Inc. Printed in U.S.A. GS-ENVIROAIRE-T-TVS 5th Ed. 9/18

